Dead-weight tester in compact design Model CPB3800



WIKA data sheet CT 31.06



for further approvals see page 9

Applications

- Primary standard for calibrating the pressure scale in a hydraulic range up to 1,200 bar [16,000 lb/in²]
- Reference instrument for factory and calibration laboratories for the testing, adjustment and calibration of pressure measuring instruments
- Complete, stand-alone system, also suitable for on-site use

Special features

- Total measurement uncertainty up to 0.025 % of reading
- Upgradeable using CPS5800/CPM5800 to provide increased accuracy to 0.006 %
- Direct replacement of original DH-Budenberg 580 series
- Factory calibration included as standard, traceable to national standards, with UKAS calibration possible as an option
- Masses manufactured from stainless steel, can be adjusted to local gravity

Description

Proven primary standard

Pressure balances (dead-weight testers) are the most accurate instruments available on the market for the calibration of electronic or mechanical pressure measuring instruments. The direct measurement of the pressure (p = F/A), as well as the use of high-quality materials enable a very small measurement uncertainty, in conjunction with an excellent long-term stability.

The pressure balance (dead-weight tester) has therefore been used for years in factory and calibration laboratories in industry, national institutes and research laboratories.

Stand-alone operation

Due to its integrated pressure generation and the purely mechanical measuring principle, the model CPB3800 is ideal for on-site use for maintenance and service.



Dead-weight tester in compact design, model CPB3800

Basic principle

Pressure is defined as the quotient of force and area. The core component of the CPB3800 is therefore a very precisely manufactured piston-cylinder system, onto which a mass load is applied in order to generate the individual test points.

The mass load is proportional to the target pressure and this is achieved through optimally graduated masses. As standard, these masses are manufactured to the standard gravity (9.80665 m/s²), though they can be adjusted to a specific location and calibrated according to UKAS accreditation.

WIKA data sheet CT 31.06 · 03/2020

Data sheets showing similar products and accessories: Pneumatic pressure balance; model CPB5000; see data sheet CT 31.01 Hydraulic pressure balance; model CPB5800; see data sheet CT 31.11 Pressure balance for high pressure; model CPB5000HP; see data sheet CT 31.51 Pressure balance for differential pressure; model CPB5600DP; see data sheet CT 31.56 CalibratorUnit; model CPU6000; see data sheet CT 35.02 Page 1 of 16



Easy operation

The integrated dual-area spindle pump enables rapid filling of the test system and smooth pressure generation up to 1,200 bar [16,000 lb/in²]. At the same time, the precisely adjustable spindle pump also enables fine pressure adjustment. A control schematic for pressure generation on the instrument base facilitates quick and easy operation.

As soon as the measuring system reaches equilibrium, there is a balance of forces between the pressure and the masses. The excellent quality of the system ensures that this pressure remains stable over several minutes, so that the pressure value for comparative measurements can be read without any problems, or also so that more complex adjustments can be carried out on the test item.

Compact instrument version

The CPB3800 is also particularly notable for its compact dimensions, which are not altered during operation, since the spindle runs within the pump body.

With its compact dimensions, the exceptionally robust ABS plastic case and the low weight associated with these, the CPB3800 is also particularly suited to on-site applications.

CPB3800 with dual-range piston-cylinder systems

Next to the standard piston-cylinder systems the CPB3800 instrument base can also be combined with the CPS5800 single- or dual-range piston-cylinder systems.

With this combination the former 580 series dead-weight tester from DH-Budenberg is still available. This includes all 580L/580M/580DX and 580HX instruments and are identical in form, fit, function, specification and quality.

The table below shows WIKA's model code combinations to the corresponding 580 series models.



Control schematic on the CPB3800 instrument base



Dead-weight tester CPB3800 with piston unit CPS5800

Replacement instruments for DH-Budenberg 580 series

Former model	Replacement model code combinations					
designations	Instrument	Piston-cylinder	Range ¹⁾	Accuracy		
	base	system / mass set		Standard	Premium	
580L	CPB3800	CPS5800 / CPM5800	1 120 bar [10 1,600 lb/in ²]	0.015 %	0.007 %	
580M	CPB3800	CPS5800 / CPM5800	2 300 bar [30 4,000 lb/in ²]	0.015 %	0.006 %	
580DX	CPB3800	CPS5800 / CPM5800	1 60 bar / 10 700 bar [10 800 / 100 10,000 lb/in²]	0.015 %	0.006 %	
580HX	CPB3800	CPS5800 / CPM5800	1 60 bar / 20 1,200 bar [10 800 / 200 16,000 lb/in²]	0.015 %	0.007 %	

1) Standard weights are dual marked in pressure units bar and kPA. Also available for kg/cm² and lb/in².

For detailed specifications see page 6, 8 and 9.

The standard piston-cylinder system

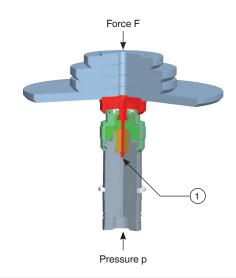
Both the piston and cylinder are manufactured from tungsten carbide. This pairing of materials, in comparison to other materials, has very low pressure and temperature coefficients of expansion, which results in a very good linearity for the effective area of the piston and a very high accuracy.

Piston and cylinder are very well protected against contact, impacts or contamination from outside in a solid stainlesssteel case. At the same time, overpressure protection is integrated, which prevents the piston from being forced out vertically and avoids damage to the piston-cylinder system in the event of masses removal under pressure.

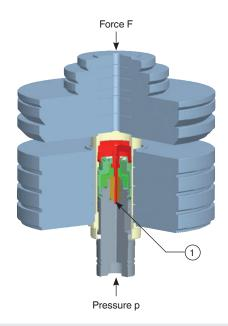
The masses are stacked on mass carrier, which sits on the piston shaft. The construction of the mass carrier provides a very low centre of gravity for the stacked masses, which minimises both the side thrust on the piston-cylinder system and the friction. For smaller starting pressures, the masses can also be stacked directly onto the piston shaft, without using the mass carrier.

The overall design of the piston-cylinder system and the very precise manufacturing of both the piston and the cylinder, ensures excellent operating characteristics with long free-rotation time and low sink rates. Thus a high long-term stability is ensured. Therefore, the recommended recalibration interval is two to five years dependent on the conditions of use.

1 Effective area A



Piston-cylinder system with masses, without mass carrier



Piston-cylinder system with masses and mass carrier

The optional piston-cylinder system model CPS5800

The CPS5800 piston-cylinder systems are available in two fundamentally different designs, depending on the measuring range:

- Single-range piston-cylinder system for measuring ranges 120 bar and 300 bar [1,600 and 4,000 lb/in²]
- Dual-range piston-cylinder system for measuring ranges 700 bar and 1,200 bar [10,000 and 16,000 lb/in²]

High accuracy over a wide measuring range

The dual-range piston-cylinder system offers two measuring ranges in one case with automatic measuring range switching from low-pressure to high-pressure piston. This provides the user with an extremely flexible measuring instrument that can cover a wide measuring range with high accuracy, with only one piston-cylinder system and one mass set. Additionally two test points can automatically be achieved by loading the masses once.

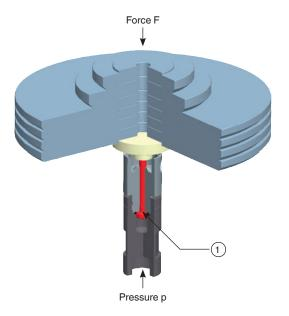
Both the piston and cylinder are manufactured from hardened steel or tungsten carbide, respectively. This pairing of materials has very low pressure and temperature coefficients of expansion, which results in a very good linearity for the effective area of the piston and a very high accuracy. Piston and cylinder are very well protected, against contact, impacts or contamination from outside, in a solid stainless-steel/hardened tool steel case. At the same time, overpressure protection is integrated, which prevents the piston from being forced out vertically and avoids damage to the piston-cylinder system in the event of masses removal under pressure.

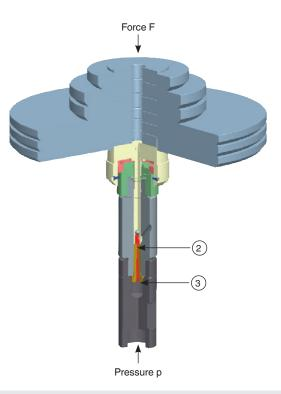
The masses are stacked directly onto the piston shaft. This makes it easier for the operator to place the masses on and thus enables a lower start value.

The overall design of the piston-cylinder system and the very precise manufacturing of both the piston and the cylinder, ensure exceptionally low friction force, which results in excellent operating characteristics with long free-rotation time and low sink rates. Thus a high long-term stability is ensured. Therefore, the recommended recalibration interval is two to five years dependent on the conditions of use.

(1) Effective area A

- 2 High-pressure piston
- 3 Low-pressure piston = High-pressure cylinder





Single-range piston-cylinder system, model CPS5800

Dual-range piston-cylinder system, model CPS5800

Tables of masses

The following tables show the number of masses within a mass set with their nominal mass values and the resulting nominal pressures for the respective measuring ranges.

Should the instrument not be operated under reference conditions (ambient temperature 20 °C [68 °F], atmospheric pressure 1,013 mbar [14.69 lb/in²], relative humidity 40 %), the measured values must be corrected arithmetically.

For the measurement of the ambient conditions, the CPU6000 CalibratorUnit can be used, see page 12.

The masses are manufactured, as standard, to the standard gravity (9.80665 $\mbox{m/s}^2)$ although they can be adjusted for any local gravity.

Measuring range	1 120		2.5 300		5 700		10 1,200	
[bar/kPa]	Quantity	Nominal pressure per piece						
Piston and make-up weight	1	1	1	2.5	1	5	1	10
Piston, mass carrier and make-up weight for mass carrier	1	20	1	50	1	100	1	200
Masses (stackable on mass carrier)	3	20	3	50	4	100	3	200
Masses (stackable on piston)	1	20	1	50	1	100	1	200
	1	10	1	25	1	50	1	100
	2	4	2	10	2	20	2	40
	1	2	1	5	1	10	1	20
	1	1	1	2.5	1	5	1	10

Standard mass sets

Measuring range	10	10 1,600		25 4,000		50 10,000		100 16,000	
[lb/in²]	Quantity	Nominal pressure per piece							
Piston	1	10	1	25	1	50	1	100	
Piston, mass carrier and make-up weight for mass carrier	1	190	1	475	1	950	1	1,900	
Masses (stackable on mass carrier)	5	200	5	500	7	1,000	5	2,000	
Masses (stackable on piston)	1	200	1	500	1	1,000	1	2,000	
	1	100	1	250	1	500	1	1,000	
	2	40	2	100	2	200	2	400	
	1	20	1	50	1	100	1	200	
	1	10	1	25	1	50	1	100	

The mass sets model CPM5800 (option)

These mass sets are supplied in a flight cases with foam inserts. This includes the masses listed in the table of masses below, made from non-magnetic stainless steel, and optimised for everyday use.

For finer increments and for a higher resolution, as an option, the standard mass sets can be extended by a set of fine increment masses.

If even smaller intermediate values need to be generated, using one of the class M1 or F1 set of fine increment masses from the accessories is recommended.



Mass set model CPM5800 (Sample picture)

Measuring range				ing ranges	Dual-piston measuring ranges					
[bar] or [kg/cm ²]	1	120	2 300		1 700			1 1,200		
						1 60	10 700		1 60	20 1,200
	Quantity	Nominal pressure per piece	Quantity	Nominal pressure per piece	Quantity	Nominal pressure per piece	Nominal pressure per piece	Quantity	Nominal pressure per piece	Nominal pressure per piece
		[bar] or [kg/cm²]		[bar] or [kg/cm²]		[bar] or [kg/cm²]	[bar] or [kg/cm²]		[bar] or [kg/cm²]	[bar] or [kg/cm²]
Piston and make-up weight	1	1	1	2	1	1	10	1	1	20
Standard mass set	4	20	4	50	5	10	100	4	10	200
	1	18	1	45	1	9	90	1	9	180
	1	10	1	25	1	5	50	1	5	100
	2	4	2	10	2	2	20	2	2	40
	1	2	1	5	1	1	10	1	1	20
	2	1	1	3	1	0.5	5	1	0.5	10
	1	0.5	1	2.5						
Set of fine increment masses (optional)	1	0.4	2	1	2	0.2	2	2	0.2	4
	1	0.2	1	0.5	1	0.1	1	1	0.1	2
	1	0.1	1	0.25	1	0.05	0.5	1	0.05	1
	2	0.04	2	0.1	2	0.02	0.2	2	0.02	0.4
	1	0.02	1	0.05	1	0.01	0.1	1	0.01	0.2

Specifications Model CPB3800

Piston-cylinder systems (standard)						
Measuring range ¹⁾	1 120 bar	2.5 300 bar	5 700 bar	10 1,200 bar		
Required masses	41 kg	50 kg	58 kg	50 kg		
Smallest step ²⁾ (Standard mass set)	1 bar	2.5 bar	5 bar	10 bar		
Nominal effective area of the piston	1/16 in ²	1/40 in ²	1/80 in ²	1/160 in ²		
Measuring range ¹⁾	10 1,600 lb/in ²	25 4,000 lb/in ²	50 10,000 lb/in ²	100 16,000 lb/in ²		
Required masses	37 kg	46 kg	58 kg	46 kg		
Smallest step ²⁾ (Standard mass set)	10 lb/in ²	25 lb/in ²	50 lb/in ²	100 lb/in ²		
Nominal effective area of the piston	1/16 in ²	1/40 in ²	1/80 in ²	1/160 in ²		
Accuracies						
Standard ^{3) 4)}	0.05 % of reading					
Option ^{3) 4)}	0.025 % of reading					
Pressure transmission medium	Hydraulic fluid based o	n VG22 mineral oil (0.5 l	included in scope of deli	very)		
Material						
Piston	Tungsten carbide					
Cylinder	Tungsten carbide					
Mass set	Stainless steel, non-ma	ignetic				
Weight						
Piston-cylinder system	2.4 kg [5.3 lbs]					
bar mass set incl. mass carrier	41.5 kg [91.5 lbs]	50.5 kg [111.4 lbs]	58.5 kg [129.0 lbs]	50.5 kg [111.4 lbs]		
lb/in ² mass set incl. mass carrier	37 kg [81.4 lbs]	45.6 kg [100.5 lbs]	57 kg [125.5 lbs]	45.5 kg [100.5 lbs]		
Storage case for mass set (optional, 2 pieces required)	11 kg [24.2 lbs]					
Dimensions (W x D x H)						
Storage case for mass set (optional)	400 x 320 x 320 mm ar [15.7 x 12.6 x 12.6 in] a	id 320 x 220 x 320 mm ind [12.6 x 8.7 x 12.5 in]				

1) Theoretical starting value; corresponds to the pressure value generated by the piston or the piston and its make-up weight (by their own weight). To optimise the operating

2) 3)

The smallest pressure change value that can be achieved based on the standard mass set. To reduce this, a set of fine increment masses is also available. The accuracy from 10 % of the measuring range is based on the measured value. In the lower range, a fixed error based on 10 % of the range applies. Measurement uncertainty assuming reference conditions (ambient temperature 20 °C [68 °F], atmospheric pressure 1,013 mbar [14.69 lb/in²], relative humidity 40 %). For operation 4) without a CalibratorUnit, corrections must be made if required.

Piston-cylinder systems model	CPS5800 <u>(option)</u>			
Version	Single-piston meas	suring ranges	Dual-piston measuring	ranges
Measuring range ¹⁾	1 120 bar	2 300 bar	1 60 bar / 10 700 bar	1 60 bar / 20 1,200 bar
Required masses	49.7 kg	49.6 kg	57.4 kg	49.2 kg
Smallest step ²⁾ (Standard mass set)	0.5 bar	2.5 bar	0.5 bar / 5.0 bar	0.5 bar / 10 bar
Smallest step ³⁾ (set of fine increment masses)	0.02 bar	0.05 bar	0.01 bar / 0.1 bar	0.01 bar / 0.2 bar
Nominal effective area of the piston	0.4032 cm ²	0.1613 cm ²	$0.8065\ cm^2/0.0807\ cm^2$	$0.8065\ cm^2/0.0403\ cm^2$
Measuring range ¹⁾	10 1,600 lb/in ²	30 4,000 lb/in ²	10 800 / 100 10,000 lb/in ²	10 800 / 200 16,000 lb/in ²
Required masses	45.5 kg	45.3 kg	56.4 kg	45 kg
Smallest step ²⁾ (Standard mass set)	5 lb/in ²	20 lb/in ²	5 lb/in ² / 50 lb/in ²	5 lb/in ² / 100 lb/in ²
Smallest step ³⁾ (set of fine increment masses)	0.2 lb/in ²	0.5 lb/in ²	0.1 lb/in ² / 1 lb/in ²	0.1 lb/in ² / 2 lb/in ²
Nominal effective area of the piston	0.4032 cm ²	0.1613 cm ²	$0.8065\ cm^2/0.0807\ cm^2$	$0.8065\ cm^2/0.0403\ cm^2$
Measuring range ¹⁾	100 12,000 kPa	200 30,000 kPa	100 6,000 kPa / 1,000 70,000 kPa	100 6,000 kPa / 2,000 120,000 kPa
Required masses	49.7 kg	49.6 kg	57.4 kg	49.2 kg
Smallest step ²⁾ (Standard mass set)	50 kPa	250 kPa	50 kPa / 500 kPa	50 kPa / 1,000 kPa
Smallest step ³⁾ (set of fine increment masses)	2 kPa	5 kPa	1 kPa / 10 kPa	1 kPa / 20 kPa
Nominal effective area of the piston	0.4032 cm ²	0.1613 cm ²	$0.8065\ cm^2/0.0807\ cm^2$	$0.8065\ cm^2/0.0403\ cm^2$
Accuracies				
Standard ^{4) 5)}	0.015 % of reading			
Premium ^{4) 5)}	0.007 % of reading	0.006 % of reading		0.007 % of reading
Pressure transmission medium				
Standard	Hydraulic fluid based	d on VG22 mineral oil ⁶⁾		
Material				
Piston	Steel	Steel	Steel / tungsten carbide	Steel / tungsten carbide
Cylinder	Bronze	Steel	Steel / tungsten carbide	Steel / tungsten carbide
Mass set	Stainless steel, non-	magnetic		
Weight				
Piston-cylinder system	1 kg [2.2 lbs]	0.8 kg [1.8 lbs]	2 kg [4.4 lbs]	2 kg [4.4 lbs]
Storage case for the piston-cylinder system	3.1 kg [6.8 lbs]			
bar standard mass sets (in 2 flight cases)	66.5 kg [146.3 lbs]	66.4 kg [146.1 lbs]	74.2 kg [163.2 lbs]	66 kg [145.2 lbs]
lb/in ² standard mass sets (in 2 flight cases)	62.3 kg [137.1 lbs]	62.1 kg [136.6 lbs]	73.2 kg [161 lbs]	61.8 kg [136 lbs]
bar set of fine increment masses	0.33 kg [0.73 lbs]	0.5 kg [1.1 lbs]	0.5 kg [1.1 lbs]	0.5 kg [1.1 lbs]
lb/in ² set of fine increment masses	0.23 kg [0.5 lbs]	0.34 kg [0.75 lbs]	0.34 kg [0.75 lbs]	0.34 kg [0.75 lbs]

1)

2)

3)

Theoretical starting value; corresponds to the pressure value generated by the piston or the piston and its make-up weight (by their own weight). To optimise the operating characteristics more masses should be loaded. The smallest pressure change value that can be achieved based on the standard mass set. To reduce this, a set of fine increment masses is also available. The smallest pressure change value that can be achieved based on the optional set of fine increment masses. For further reductions, an accessory of class M1 or F1 set of fine increment masses is available to compensate for actual area of piston unit. The accuracy from 10 % of the measuring range is based on the measured value. Standard accuracy of 0.02 % or reading from 10 % of measuring range is maintained without any correction of actual area of piston. In the lower range, the accuracy is 0.03 % of reading for the single-range piston-cylinder systems and 0.025 % of reading for dual-range piston-cylinder systems. 4) cylinder systems.

Measurement uncertainty assuming reference conditions (ambient temperature 20 °C [68 °F], atmospheric pressure 1,013 mbar [14.69 lb/in²], relative humidity 40 %). For operation without a CalibratorUnit, corrections must be made if required. 5)

6) Other pressure transmission media on request.

Piston-cylinder systems model CPS5800 (option)

Dimensions (W x D x H)

Carrying case for standard mass sets	400 x 320 x 320 mm and 320 x 220 x 320 mm [15.7 x 12.6 x 12.6 in] and [12.6 x 8.7 x 12.5 in]
Storage case for the piston-cylinder system (optional)	380 x 160 x 170 mm [15 x 6.3 x 6.7 in]

Base	
Connections	
Connection for piston-cylinder system	G ¾ B (male)
Test item connection	G 1/2 female thread, loose union connection
Material	
Wetted parts	Austenitic stainless steel, high-tensile brass, nitrile rubber
Pressure transmission medium	Hydraulic fluid based on VG22 mineral oil (0.5 I included in scope of delivery) 6)
Reservoir	170 cm ³
Weight	
Base	13.5 kg [29.8 lbs]
Storage case for the base (optional)	9 kg [19.8 lbs]
Permissible ambient conditions	
Operating temperature	18 28 °C [64 82 °F]
Dimensions (W x D x H)	
Base	401 x 397 x 155 mm [15.8 x 15.7 x 6.1 in], for details, see technical drawings
6) Other prossure transmission modia on request	

6) Other pressure transmission media on request.

Approvals

Logo	Description	Country
CE	EU declaration of conformity Pressure equipment directive; PS > 1,000 bar, module A, pressure accessories	European Union
EAC	EAC (option) EMC directive Pressure equipment directive Low voltage directive Machinery directive	Eurasian Economic Community
©	GOST (option) Metrology/measurement technology	Russia
\odot	UkrSEPRO (option) Metrology, measurement technology	Ukraine
-	MTSCHS (option) Permission for commissioning	Kazakhstan

Certificates

Certificate	
Calibration	
CPB3800	Standard: Calibration certificate Option: UKAS calibration certificate (pressure calibration with a mass set)
CPS5800	Standard: Calibration certificate Option 1: UKAS calibration certificate (pressure calibration with a mass set) Option 2: UKAS calibration certificate (area calibration)
CPM5800	Standard: without Option 1: Calibration certificate Option 2: UKAS calibration certificate (mass calibration) Option 3: UKAS calibration certificate (pressure calibration with a piston-cylinder system)
Recommended recalibration interval	2 to 5 years (dependent on conditions of use)

Approvals and certificates, see website

Transport dimensions for complete instrument

The complete instrument, in its standard version and standard scope of delivery, consists of three packages on a single pallet. The dimensions are 960 x 770 x 550 mm [37.8 x 27.6 x 21.6 in]. The overall weight is dependent on the measuring range.

Standard units CPB3800

Version	Weight		
	net	gross	
1 120 bar	74 kg [163.2 lbs]	83 kg [183 lbs]	
2.5 300 bar	82 kg [180.8 lbs]	91 kg [201 lbs]	
5 700 bar	90 kg [198.5 lbs]	99 kg [218.3 lbs]	
10 … 1,200 bar	82 kg [180.8 lbs]	91 kg [201 lbs]	

Version	Weight		
	net	gross	
10 1,600 lb/in ²	70 kg [154.4 lbs]	79 kg [174.2 lbs]	
25 4,000 lb/in ²	79 kg [174.2 lbs]	88 kg [194 lbs]	
50 10,000 lb/in ²	90 kg [198.5 lbs]	99 kg [218.3 lbs]	
100 16,000 lb/in ²	79 kg [174.2 lbs]	88 kg [194 lbs]	

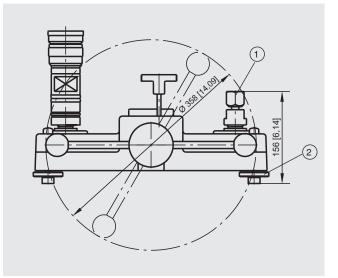
Optional CPS/CPM5800 units with CPB3800 base

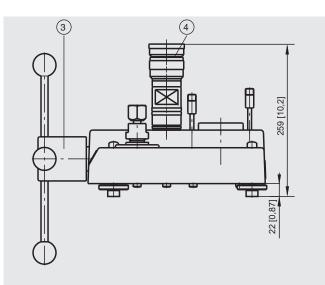
Version	Weight		
	net	gross	
Single-piston measuring ranges			
1 120 bar	81.5 kg [179.7 lbs]	90.5 kg [199.6 lbs]	
2 300 bar	77 kg [169.8 lbs]	99.5 kg [219.4 lbs]	
Dual-piston measuring ranges			
1 60 bar / 10 700 bar	90.5 kg [199.6 lbs]	99.5 kg [219.4 lbs]	
1 60 bar / 20 1,200 bar	82.5 kg [181.9 lbs]	91.5 kg [201.8 lbs]	

Version	ion Weight		
	net	gross	
Single-piston measuring ranges			
10 1,600 lb/in ²	77 kg [169.8 lbs]	86 kg [189.6 lbs]	
30 4,000 lb/in ²	77 kg [169.8 lbs]	86 kg [189.6 lbs]	
Dual-piston measuring ranges			
10 … 800 lb/in² / 100 … 10,000 lb/in²	89.5 kg [197.3 lbs]	98.5 kg [217.2 lbs]	
10 … 800 lb/in ² / 200 … 16,000 lb/in ²	82.5 kg [181.9 lbs]	87 kg [191.3 lbs]	

Dimensions in mm [in]

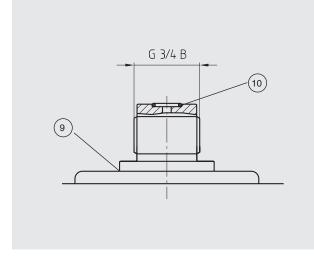
(without masses)



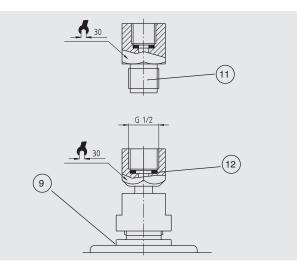


401 [15,79] (1) Test connection (5) 108 [4,25] (2) Rotatable feet ⊕ ⊕ (6)(3) Dual-area spindle pump with star handle (4) Piston-cylinder system $\overline{7}$ (5) High-pressure shut-off valve 397 [15,63] (8) (6) Reservoir with plug screw (7) Low-pressure shut-off valve 133 [5,24] 83 [3,27] (8) Pressure generation control schematic Φ (9) Oil collecting tray (10) O-ring 8.9 x 1.8 143 [5,63] 145 [5,71] 93 [3,66] (11) Adapter, see scope of delivery (12) Sealing ring USIT 10.7 x 18 x 1.5

Standard connection piston-cylinder system



Test connection



CalibratorUnit model CPU6000

The models of the CPU6000 series are compact tools for use with a pressure balance (dead-weight tester). In particular when highly accurate measuring values, with measurement uncertainties of less than 0.025 %, are required, complicated mathematical calculations and corrections are necessary. With the CPU6000 in combination with the WIKA-Cal (PC software) all critical ambient parameters can be registered and automatically corrected.

The CPU6000 series is made up of three instruments

Weather station, model CPU6000-W

The CPU6000-W provides measured values such as atmospheric pressure, relative humidity and the ambient temperature of the laboratory environment.

Pressure balance sensor box, model CPU6000-S

The CPU6000-S measures the piston temperature and displays the floating position of the masses.

Digital multimeter, model CPU6000-M

The CPU6000-M fulfils the function of a digital multimeter and power supply unit when electronic pressure transmitters must be calibrated.

Typical application

WIKA-Cal PC software - Weight calculator

With the demo version of the WIKA-Cal software and a CPB series pressure balance (dead-weight tester), the masses to be applied and the corresponding reference pressure can be determined. The pressure balance data (dead-weight tester data) can be entered into the database manually or imported automatically via an XML file available online.

All ambient parameters and piston temperature can be entered manually into WIKA-Cal or can be measured automatically with the CPU6000 series, so that the highest accuracy can be achieved. WIKA-Cal demo version can be downloaded free of charge from the WIKA website.

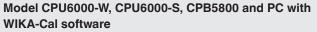
Further specifications on the CPU6000 series can be found in data sheet CT 35.02.

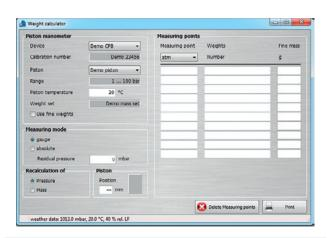
For details of the WIKA-Cal calibration software see data sheet CT 95.10.



CPU6000 series







WIKA-Cal PC software - Weight calculator

Further pressure balances (dead-weight testers) within our calibration technology programme

Hydraulic pressure balance, model CPB5800

Measuring ranges:

Hydraulic	Single-piston measuring ranges: 1 120 to 2 300 bar [10 1,600 to 30 4,000 lb/in ²]	
	Dual-piston measuring ranges: 1 60 bar / 10 700 bar to 1 60 bar / 20 1,400 bar [10 800 lb/in ² / 100 10,000 lb/in ² to 10 800 lb/in ² / 200 20,000 lb/in ²]	
Accuracy:	0.015 % of reading up to 0.006 % of reading (optional)	
For specifications see data sheet CT 31.11		



Hydraulic pressure balance, model CPB5800

Pneumatic pressure balance, model CPB5000

Measuring ranges:

Hydraulic	-0.031 to +0.4 +100 bar	
	[-0.43514 to +5.8 +1,500 lb/in ²]	
Accuracy:	0.015 % of reading	
	0.008 % of reading (optional)	

For specifications see data sheet CT 31.01



Pneumatic pressure balance, model CPB5000



Pressure balance for high pressure, model CPB5000HP



Pressure balance for differential pressure, model CPB5600DP

Pressure balance for high pressure, model CPB5000HP

Measuring ranges:

Hydraulic	25 2,500, 25 4,000 or 40 6,000 bar
	[350 40,000, 350 60,000 or
	400 90,000 lb/in ²]
Accuracy:	0.025 % of reading
	0.02 % of reading (optional)

For specifications see data sheet CT 31.51

Pressure balance for differential pressure, model CPB5600DP

Measuring ranges (= static pressure + differential pressure):

Pneumatic	0.03 2 to 0.4 100 bar [0.435 30 to 5.8 1,500 lb/in ²]
Hydraulic	$0.2 \ldots 60$ to $25 \ldots 1,600$ bar $[2.9 \ldots 1,000$ to $350 \ldots 23,200 \mbox{ lb/in}^2]$
Accuracy:	0.015 % of reading 0.008 % of reading (optional)

For specifications see data sheet CT 31.56

Accessories

Set of fine increment masses M1 and F1

The masses included in the standard mass set are ideally suited for everyday use. If even smaller intermediate values need to be generated, using one of the class M1 or F1 set of fine increment masses with the following masses is recommended:

1 x 50 g, 2 x 20 g, 1 x 10 g, 1 x 5 g, 2 x 2 g, 1 x 1 g, 1 x 500 mg, 2 x 200 mg, 1 x 100 mg, 1 x 50 mg, 2 x 20 mg, 1 x 10 mg, 1 x 5 mg, 2 x 2 mg, 1 x 1 mg



Set of fine increment masses

Test connections

With the existing standard test item connection, test items with radial connection points can be mounted. For units with rear connection points, a 90° angled connection piece is available.

Separators

The separators (with diaphragm) have been specifically designed for measuring instruments, which should not come into contact with the medium of the pressure balance (dead-weight tester) or to protect the pressure balance (dead-weight tester) against contamination from the test items.



Fig. right: 90° angle connector





Fig. left: Separator (with diaphragm) 700 bar (10,000 lb/in²) Fig. right: Separator (with diaphragm) 1,200 bar (16,000 lb/in²)

Accessories

Special features		Order code
		CPB-A-BB-
	Set of fine increment masses 1 mg up to 50 g, class F1	-4-
0.00	1 mg up to 50 g, class M1	-5-
	Carrying case for CPB3800 instrument base and piston cylinder system	-1-
	Set of 2 carrying cases for bar mass set	-D-
	Set of 2 carrying cases for lb/in ² mass set	-E-

	Special features	Order code
		CPB-A-BB-
	Set of 3 storage case for mass set, instrument base and piston-cylinder system	-3-
	Adapter set "BSP" for G $1\!\!\!/_2$ B male test item connector to G $1\!\!\!/_8$, G $1\!\!\!/_4$, G $3\!\!\!/_8$ and G $1\!\!\!/_2$ female	-B-
	Adapter set "NPT" for test item connection G ½ B male on 1/8 NPT, 1/4 NPT, 3/8 NPT and 1/2 NPT female	-N-
900	Adapter set "metric" for test item connection G $\frac{1}{2}$ B male on M12 x 1.5, M16 x 1.5 and M20 x 1.5 female	-M-
	Angled connection piece 90°, for test items with back mounting connection Threaded insert G ½ (½" BSP)	-6-
	Test item connection G ¾ female to G ½ female, rotating	-9-
	Separator to separate two liquid media by a diaphragm, max. 700 bar [10,000 lb/in ²]	-ل-
	Separator to separate two liquid media by a diaphragm, max. 1,200 bar [16,000 lb/in ²]	-К-
	Sealing set for CPB3800 instrument base	-7-
	Operating fluid for CPB series up to max. 4,000 bar [60,000 lb/in ²), 0,5 litre	-8-
	Electrical piston rotation unit AC 110 V for industrial power plug, 3 pole only for 700 bar and 1.200 bar [10.000 lb/in ² and 16.000 lb/in ²]	- -
	Electrical piston rotation unit AC 230 V for industrial power plug, 3 pole only for 700 bar and 1.200 bar [10.000 lb/in ² and 16.000 lb/in ²]	-F-
	Tool set consisting of: open-ended spanner, BSP adapter, sealings, pointer remover and pointer punch	-H-
	Ordering information for your request	
	1. Order code: CPB-A-BB 2. Option:	↓ []

Scope of delivery

- Base
- Dual-area spindle pump for filling, pressure generation and fine pressure adjustment
- Piston connection with G ³/₄ B male thread
- Test connection with G ½ female thread, loose union connection
- Adapter set for test item connection consisting of: Adapter set "BSP" with G ½ male on G ¼, G ¼, G ¾ and G ½ female
- Piston-cylinder system
- Masses manufactured to standard gravity (standard value: 9.80665 m/s²)
- VG22 mineral oil (0.5 litre)
- Tool and maintenance set consisting of: 1 hexagon wrench key 3 mm A/F
 - $2\,x\,30$ mm A/F open-ended spanners
 - 1 spirit level
 - 4 level plates
 - 1 set of sealing rings
 - 1 Pointer punch
 - 1 Pointer remover
- Operating instructions
- Factory calibration certificate

Options

- Systems with increased accuracy to 0.006 %
- Further pressure transmission media
- Further pressure units
- Set of fine increment masses (CPS/CPM5800 option only)
- Masses, manufactured to local gravity
- UKAS calibration certificate

Ordering information

Instrument base

CPB3800 / Instrument version / Accuracy / Gravity value g / Standard adapter set / Storage case / Calibration for pressure balance / Additional ordering information

Piston-cylinder system

CPS5800 / Accuracy / Gravity value g / Measuring range / Connection of piston-cylinder system / Storage case for piston-cylinder system / Additional ordering information

Mass set

CPM5800 / Pressure unit / Gravity value g / Standard mass set / Set of fine increment masses / Calibration for standard mass set / Calibration for set of fine increment masses / Additional ordering information

© 03/2012 WIKA Alexander Wiegand SE & Co. KG, all rights reserved. The specifications given in this document represent the state of engineering at the time of publishing. We reserve the right to make modifications to the specifications and materials.

WIKA data sheet CT 31.06 · 03/2020



WIKA Alexander Wiegand SE & Co. KG Alexander-Wiegand-Straße 30 63911 Klingenberg/Germany Tel. +49 9372 132-0 Fax +49 9372 132-406 info@wika.de www.wika.de

Page 16 of 16