

SOLENOID VALVES

integrated pilot operated spool type single/dual solenoid (mono/bistable function) aluminium body, 1/4, NAMUR 3/2 5/2

Series

521

FEATURES

- High quality coil resistance to heat & moisture and suitable for high ambient temperature & harsh environment
- The same spool valve can be adapted for 3/2* or 5/2 functions for controlling double-acting and single-acting actuators
- All the exhaust ports of this spool valve are pipe-able, providing better environmental protection, particularly recommended for sensitive areas such as applications in the pharmaceutical and food industries
- Non Breathing construction where the spring return chambers of the single or double acting actuator are collected with the solenoid valve exhaust
- NAMUR design (LH Orientation & RH Orientation) ensures supply and exhaust ports of the solenoid valve are facing down to prevent water and ingress
- Robust and long lasting 316L Stainless Steel Manual Operator (maintained manual operator)
- The solenoid valves satisfy all relevant EU Directives

 For NAMUR type, 5/2 can be converted to 3/2 NC by rotating NAMUR plate

GENERAL

Differential pressure 2 - 8 bar [1 bar = 100 kPa]

Flow (Qv at 6 bar) 820 l/min (ANR)

fluids (*)		temperature range (TS)	seal materials (*)
	air, inert gas, filtered	-20°C to +60°C	NBR (nitrile)

MATERIALS IN CONTACT WITH FLUID

(*) Ensure that the compatibility of the fluids in contact with the materials is verified

Body Aluminium, anodized Pilot and spring end Polyamide PA6.6, 30% FV

Internal parts POM (Polyacetal), stainless steel, aluminium

Seals NBR Core tube Brass

Plugnut Stainless steel
Shading coil Copper

ELECTRICAL CHARACTERISTICS

Coil insulation class F

Electrical safety IEC 335

Standard voltages DC (=): 24V - 48V

AC (\sim) 50/60Hz : 24V - 48V - 115V - 230V ; Other voltages are available on request

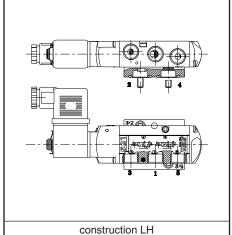
power ratings			S	operator		electrical	ronlocoment coil / kit		
inrush	holding hot/cold		hot/cold	ambient temperature	safety code	enclosure	replacement coil / kit		. 1
~	-	-	=	range	Salety Code	protection	~	=	type ⁽¹⁾
(VA)	(VA)	(W)	(W)	(C°) ⁽¹⁾		(EN 60529)	230V/50/60 Hz	24V/DC	
6	3,5	2,5	2,5/3	-20 to +60	EN 60730	IP65, moulded	400125-097	400125-042	01

⁽¹⁾ Refer to the dimensional drawings on page 3.

ELECTRICAL CONNECTIONS

, [type	connection		
		Spade plug connector with cable gland DIN 43650, 11 mm, industry standard B, for cables with an outer diameter from 6 to 8 mm.		







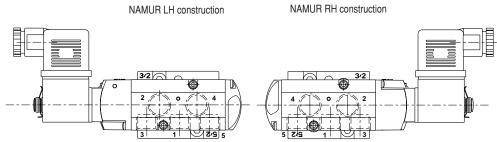
SPECIFICATIONS

Pipe size 1/4
Main valve orifice size 6 mm
Operating pressure differential 2 to 8 bar

function	construction symbol		thread type	basic code ⁽²⁾ (without voltage)
	Solenoid air pilot operated - spring return (monostable)		G	G521A2B12S83M**
	(Honostable) LH construction	3/2 NC 5/2	NPT	8521A2B12S83M**
	Solenoid air pilot operated and return (bistable) LH construction		G	G521A2B42S83M**
NAMUR		3/2 NC 5/2	NPT	8521A2B42S83M**
3/2 NF - 5/2 ⁽¹⁾	Solenoid air pilot operated - spring return (monostable) RH construction	3/2 NC 5/2	G	G521A2B12S83P**
			NPT	8521A2B12S83P**
	Solenoid air pilot operated and return (bistable) RH construction		G	G521A2B42S83P**
		3/2 NC 5/2	NPT	8521A2B42S83P**

⁽¹⁾ For NAMUR type, 5/2 can be converted to 3/2 NC by rotating NAMUR plate

ACTUATOR MOUNTING POSITION



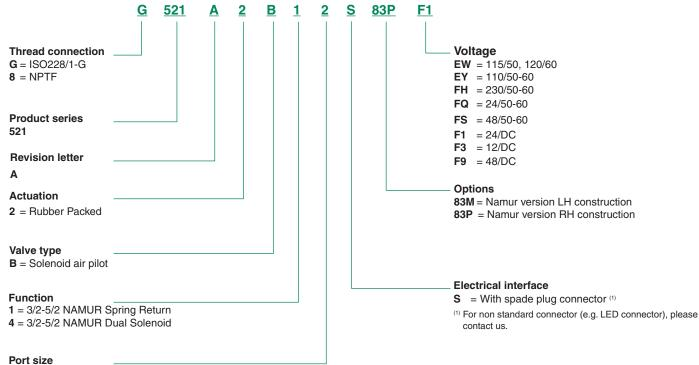
NOTE: Selection of LH or RH NAMUR construction.

Port No.	NAMUR 3/2 NC	NAMUR 5/2
1	Pilot inlet pressure	Pilot inlet pressure
2	Actuator piloting	Actuator piloting
3	Pilot exhaust	Pilot exhaust
4	Actuator exhaust	Actuator piloting
5	Pilot exhaust	Pilot exhaust

Depending on the actuator's port orientation, the ASCO 521 NAMUR Design (LH construction NAMUR & RH construction NAMUR) is to ensure that the supply port (1) and exhaust ports (3 & 5) are always facing down to prevent water dust ingress.

HOW TO ORDER

Valve Selection



80120GB-2016/R02 Availability, design and specifications are subject to change without notice. All rights reserved.

2 = 1/4

⁽²⁾ For the voltage, please replace the 2 last digits by the ones according to the requested voltage (see below valve selection table)



ADDITIONAL OPTIONS

• Plug with visual indication and peak voltage suppression or with cable length of 2 m (Contact us)

INSTALLATION

- The solenoid valves can be mounted in any position without affecting operation
- Spool valve supplied with one adapter plate with NAMUR mating surface. Adapter plate can be rotated 180° and converted to 3/2 or 5/2 function. The plate must be mounted on the actuator prior to assembling the solenoid valve
 It is strongly recommended to connect pipes or fittings to the exhaust ports to protect the internal parts of the spool valve and
- its pneumatic operator if used outside or in harsh environments (dusts, liquids, etc.)
- NAMUR accessories (Bolts, Gaskets, Nuts & Plate) are standard supplied for NAMUR version Threaded pipe connection is standard: G = G (ISO 228/1); 8 = NPT (ANSI 1.20.3)
- Installation/maintenance instructions are included with each valve

DIMENSIONS (mm), WEIGHT (kg)

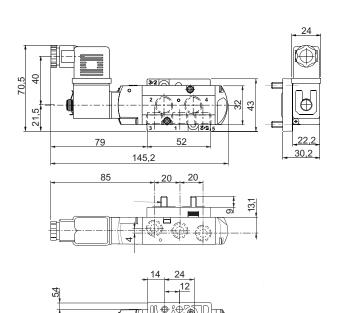


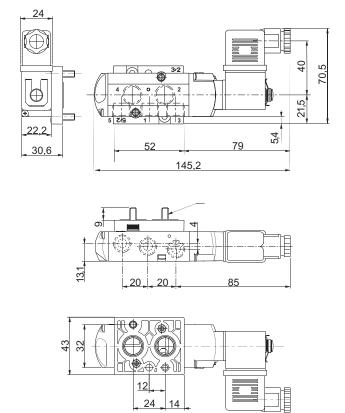


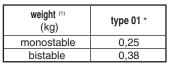
TYPE 01 Solenoid with DIN spade plug connector Moulded IP65 Reduced power

LH construction NAMUR

RH construction NAMUR







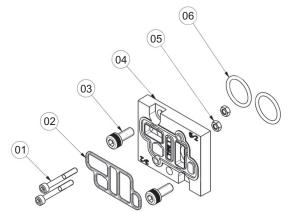
1 Actuator mounting M5 screw (2x)

For NAMUR type, 5/2 can be converted to 3/2 NC by rotating NAMUR plate (1) Incl. coil(s) and connector(s).



NAMUR ADAPTOR KIT

(LH construction NAMUR & RH construction NAMUR)



NAMUR Adapter Kit Number						
Det. No	Part Name	Qty	LH construction	RH construction		
01	Mounting Screws M3 x 25	2				
02	Profile Gasket	1	R521AT514630001	R521AT514630002		
03	Adapter Mounting Screw M5 x 10	2				
04	NAMUR Plate	1				
05	M3 Nut	2				
06	O Ring	2				