## Magnetostrictive sensor For bypass level indicators Model BLM

WIKA data sheet LM 10.05











for further approvals see page 2 and 3



#### **Applications**

- Sensor for the continuous level measurement of liquids in bypass level indicators
- Chemical and petrochemical industries, offshore
- Shipbuilding, machine building
- Power generating equipment, power plants
- Pharmaceutical, food, water treatment, environmental engineering industries

#### Special features

- Continuous level measurement on the outside of the bypass
- 2-wire technology 4 ... 20 mA
- Measured value output via digital interface and a selectable measured value as analogue signal
- Case from stainless steel (display from glass)
- Magnetostrictive level measuring instrument with high resolution



#### Magnetostrictive sensor, model BLM

### Description

Level sensors with a magnetostrictive, high-resolution measuring principle are used for continuous level measurement of liquids and are based on determining the position of a magnetic float following the magnetostrictive principle. The level sensors are mounted on the outside of a bypass level indicator.

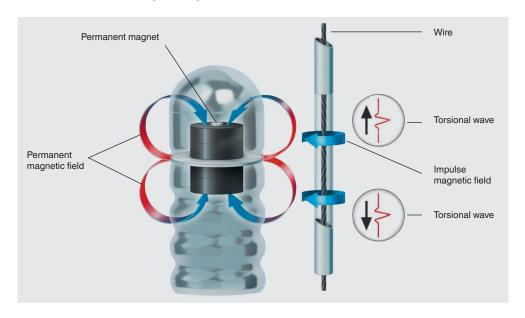
The measuring process is triggered by a current impulse. This current produces a circular magnetic field along a wire made of magnetostrictive material, which is held under tension inside the sensor tube. At the point being measured (liquid level) there is a cylindrical float with permanent magnets acting as a position transducer, whose field lines run at right

angles to the impulse magnetic field. This magnetic field of the float tensions the wire. The superposition of these two magnetic fields triggers a mechanical wave in the wire. This is converted into an electrical signal at the end of the wire in the sensor housing by a piezoceramic pick-up.

The measured propagation delay enables the origination point of the mechanical torsional wave, and thus the float position, to be determined with high accuracy.



### Illustration of the principle



#### **Model overview**

Model BLM-S: Standard version
 Model BLM-SI (FFG-BP): Intrinsically safe (Ex i)
 Model BLM-SD (FFG-BP): Flameproof enclosure (Ex d)

■ Model BLM-T: Compact version

■ Model BLM-TI (FFG-BT): Compact version, intrinsically safe (Ex i)

■ Model BLM-SF-FM: FM version

### **Approvals**

#### **■ Model BLM**

Logo	Description	Country
CE	EU declaration of conformity  ■ EMC directive  ■ RoHS directive	European Union
EAC	EAC (option) EMC directive No. RU Д-DE.A301.B.00820	Eurasian Economic Community
©	GOST (option) Metrology, measurement technology No. 19359	Russia
6	KazInMetr (option) Metrology, measurement technology No. 13947	Kazakhstan
<b>(</b>	BelGIM (option) Metrology, measurement technology No. 9710	Belarus
•	UkrSEPRO (option) Metrology, measurement technology No. UA-MI/2-4988-2015	Ukraine
	Uzstandard (option) Metrology, measurement technology No. 02.6649	Uzbekistan

#### ■ Models BLM-SI, BLM-SD, BLM-TI, BLM-SF-FM

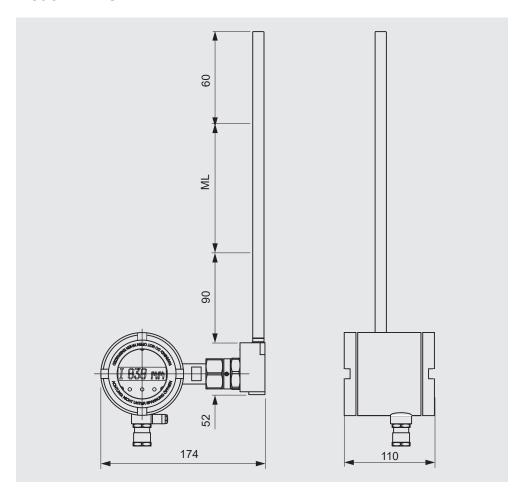
Logo	Description		Country
€x>	ATEX directive (option), models BLM-SI, BLM-SD, BLM-TI Hazardous areas		European Union
	■ Models BLM-SI, BLM-SD - Ex i Zone 1 II 2G Ex ia IIB T3 T6 - Ex d Zone 1 II 2G Ex d IIB T3 T6 Gb	No. ZELM 10 ATEX 0439 No. ZELM 13 ATEX 0508 X	
	■ Model BLM-TI - Ex i Zone 1 II 2G Ex ib IIC T3 T6	No. IBEXU 02 ATEX 1124 X	
FM APPROVED	FM (option), model BLM-SF-FM Hazardous areas - XP Class I, division I, groups A, B, C, D - DIP Class II, division I, groups E, F, G	No. FM16US0415X No. FM16US0415X	USA
EHLEx	EAC (option) Hazardous areas No. RU C-DE.ΓБ08.B.01489		Eurasian Economic Community
EX NEPSI	NEPSI (option), models BLM-SI, BLM-SD Hazardous areas - Ex i	No. GYB16.1498 No. GYB16.1433X	China

### Manufacturer's information and certificates

Logo	Description
SIL	SIL 2 Functional safety
-	China RoHS directive

Approvals and certificates, see website

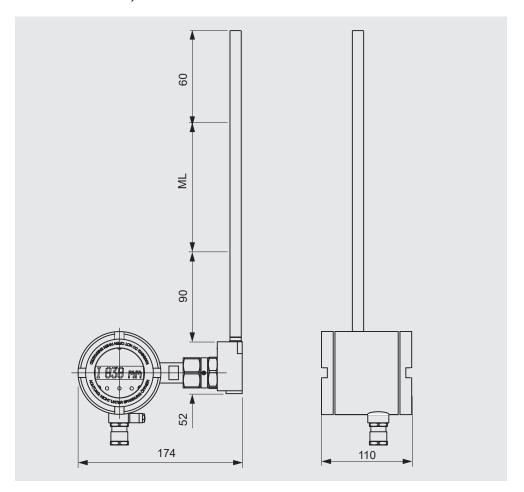
# Magnetostrictive sensor, standard version Model BLM-S



Specifications	
Connection housing (sensor housing)	Stainless steel 1.4404 Version with or without display, with window
Sensor tube	Stainless steel 1.4571, tube Ø 12 mm, tube length L max. 5,800 mm
Medium temperature	-60 +185 °C
Ambient temperature ■ Version without display ■ Version with display	-40 +85 °C -20 +70 °C
Output signal	4 20 mA, HART®
Power supply	DC 15 30 V
Measurement accuracy	< ±0.5 mm
Resolution	< 0.1 mm
Load	max. $900~\Omega$ at $30~V$
Mounting position	Vertical ±30°
Ingress protection	IP67

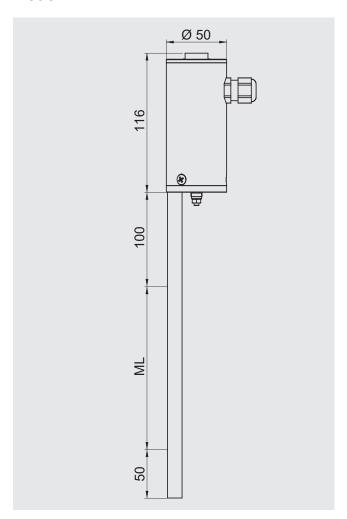
# Magnetostrictive sensor, intrinsically safe (Ex i) Models BLM-SI, BLM-SD





Specifications	
Connection housing (sensor housing)	Stainless steel 1.4404 Version with or without display, with window
Sensor tube	Stainless steel 1.4571, tube Ø 12 mm, tube length L max. 5,800 mm
Medium temperature	-60 +185 °C
Ambient temperature  ■ Ex i version  ■ Ex d version without display  ■ Ex d version with display	T3/T4/T5/T6: -20 +70/+70/+70/+60 °C T3/T4/T5/T6: -40 +70/+70/+70/+60 °C T3/T4/T5/T6: -20 +70/+70/+70/+60 °C
Output signal	4 20 mA, HART®
Power supply	DC 15 30 V
Measurement accuracy	< ±0.5 mm
Resolution	< 0.1 mm
Load	max. $900~\Omega$ at $30~V$
Mounting position	Vertical ±30°
Ingress protection	IP67

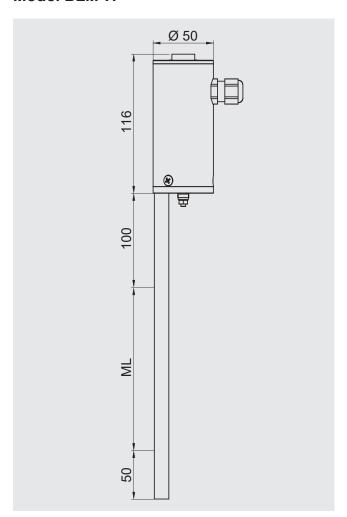
# Magnetostrictive sensor, compact version Model BLM-T



Specifications	
Connection housing (sensor housing)	Stainless steel 1.4305, optionally stainless steel 1.4404
Sensor tube	Stainless steel 1.4571, optionally stainless steel 1.4404 Tube $\varnothing$ 12 mm, tube length L max. 6,000 mm
Medium temperature	-60 +450 °C
Ambient temperature	-40 +85 °C
Output signal	4 20 mA, HART®
Power supply	DC 8 30 V
Measurement accuracy	< ±0.5 mm
Resolution	< 0.1 mm
Ingress protection	IPx6, IP68

# Magnetostrictive sensor, compact version, intrinsically safe (Ex i) Model BLM-TI

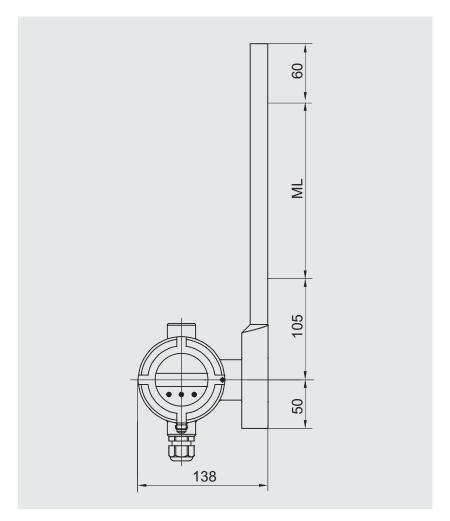




Specifications		
Connection housing (sensor housing)	Stainless steel 1.4305, optionally stainless steel 1.4404	
Sensor tube	Stainless steel 1.4571, optionally stainless steel 1.4404 Tube Ø 12 mm, tube length L max. 6,000 mm	
Medium temperature	-60 +450 °C	
Ambient temperature	T4/T5/T6: -20 +85/+55/+40 °C	
Output signal	4 20 mA, HART®	
Power supply	DC 10 30 V	
Measurement accuracy	< ±0.5 mm	
Resolution	< 0.1 mm	
Ingress protection	IPx6, IP68	

# Magnetostrictive sensor, FM version Model BLM-SF-FM

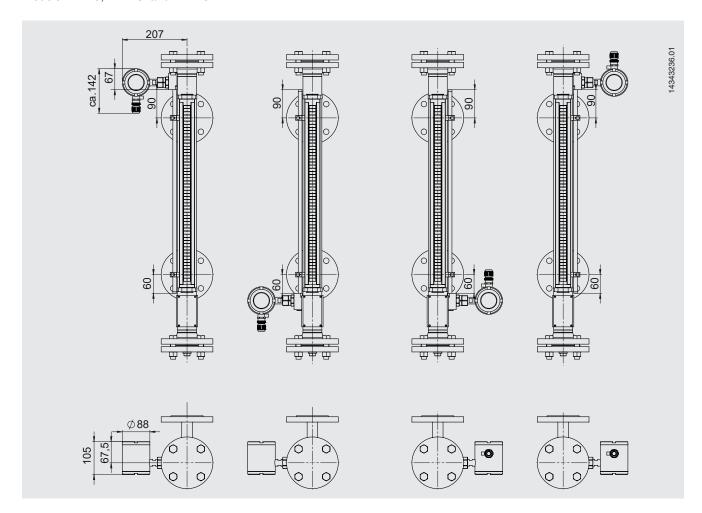




Specifications	
Connection housing (sensor housing)	Stainless steel 316L/316FC Version with or without display, with window
Sensor tube	Stainless steel 1.4571 Tube Ø 14 mm, tube length L max. 4,000 mm
Medium temperature	-200 +180 °C
Ambient temperature	-25 +70 °C Class I, division 1, groups A, B, C, D; T6 T2 $T_a$ = -25 +70 °C Class II, division 1, groups E, F, G and class III, division 1; T6 T3 $T_a$ = -25 +70 °C
Output signal	4 20 mA, HART® 7
Power supply	DC 16 30 V
Measurement accuracy	±0.5 mm
Resolution	0.1 mm
Ingress protection	IP67

### Mounting to bypass level indicator model BNA

Models BLM-S, BLM-SI and BLM-SD



#### **Ordering information**

To order the described product the order number (if available) is sufficient.

#### Alternatively:

Sensor model / Electrical connection / Sensor tube (material and overall length) / Measuring range / Approval

© 08/2014 WIKA Alexander Wiegand SE & Co. KG, all rights reserved.

The specifications given in this document represent the state of engineering at the time of publishing. We reserve the right to make modifications to the specifications and materials.

WIKA data sheet LM 10.05 · 01/2020

Page 9 of 9



Alexander-Wiegand-Straße 30 63911 Klingenberg/Germany Tel. +49 9372 132-0 Fax +49 9372 132-406

info@wika.de www.wika.de